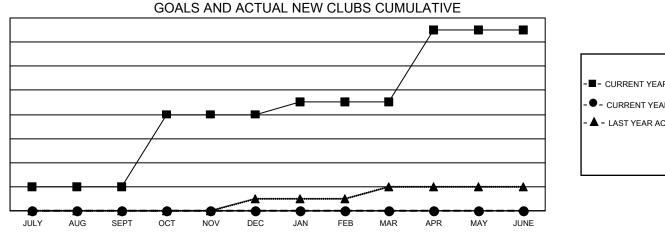


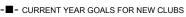
GAT MONTHLY MEMBERSHIP PROGRESS REPORT Results as of: 12/31/2022

Multiple District 19

LOCATION: WASHINGTON

Clubs				Members			
	RESULTS FOR	R 2022-2023		RESULTS FOR 2022-2023			
QUARTER	NEW CLUB GOAL	NEW CLUBS	DROPPED CLUBS	QUARTER	MEMBER GROWTH NET GOAL	MEMBER GROWTH ACTUAL	DROPPED MEMBERS ACTUAL (including transfers)
JULY/AUG/SEPT	2	0	4	JULY/AUG/SE	PT 84	274	287
OCT/NOV/DEC	6	0	4	OCT/NOV/DEC	c 91	306	357
JAN/FEB/MAR	1	0	0	JAN/FEB/MAR	104	0	0
APR/MAY/JUNE	6	0	0	APR/MAY/JUN	IE 95	0	0

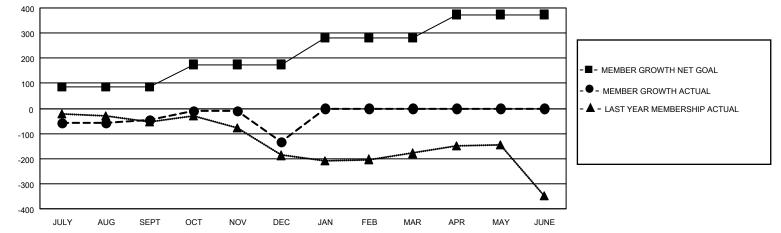




- CURRENT YEAR ACTUAL NEW CLUBS

- LAST YEAR ACTUAL NEW CLUBS

GOALS AND ACTUAL MEMBERS CUMULATIVE



	184 CLUBS OF 379 ADDED 1 OR	GENDER DISTRIBUTION		
	MORE NEW MEMBERS	MALE	5,621 (59.66%)	
		FEMALE	3,800 (40.33%)	
		NON BINARY	0 (0.00%)	
80		PREFER NOT TO ANSWER	1 (0.01%)	
34			2.095	
531	CLICK HERE FOR CUMULATIVE	TOTAL FAMILY UNIT MEMBERS	2,095	
645	MEMBERSHIP DATA	FAMILY MEMBERS PAYING HAL DUES	F 1,068	
	34 531	MORE NEW MEMBERS 80 34 531 CLICK HERE FOR CUMULATIVE	MORE NEW MEMBERS MALE FEMALE NON BINARY 80 PREFER NOT TO ANSWER 34 TOTAL FAMILY UNIT MEMBERS 531 CLICK HERE FOR CUMULATIVE. 645 FAMILY MEMBERS PAYING HALE	